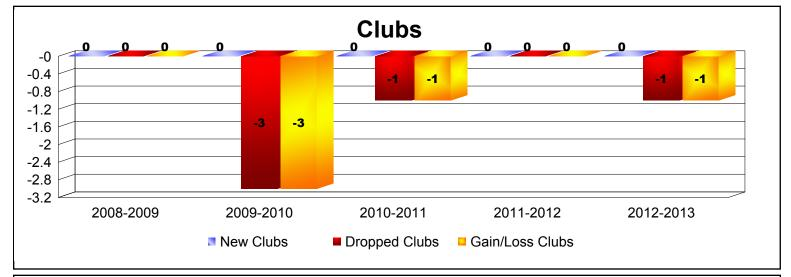
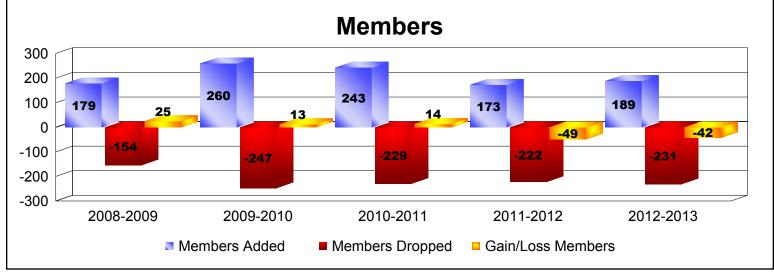
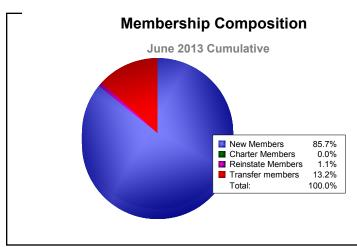
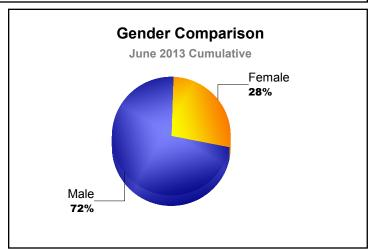
District 201N2 As of June 2013 Cumulative

Year	New Clubs	Dropped Clubs	Gain/ Loss Clubs	New Members	Charter Members	Reinstate Members	Transfer Members	Total Member Added	Total Members Dropped	Gain/ Loss Members
2008-2009	0	0	0	161	0	4	14	179	-154	25
2009-2010	0	-3	-3	221	0	8	31	260	-247	13
2010-2011	0	-1	-1	207	0	8	28	243	-229	14
2011-2012	0	0	0	152	0	6	15	173	-222	-49
2012-2013	0	-1	-1	162	0	2	25	189	-231	-42
Average	0	-1	-1	181	0	6	23	209	-217	-8









MBR0065 Page 1 of 1 9/12/2013 11:18:17AM